

A national Infection in Critical Care Quality Improvement Programme for England: A survey of stakeholder priorities and preferences

Journal of the Intensive Care Society 2016, Vol. 17(1) 27-37 © The Intensive Care Society 2015 Reprints and permissions: sagepub.co.uk/ journalsPermissions.nav DOI: 10.1177/1751143715598791 jics.sagepub.com



ICCQIP Collaboration^{*}

Abstract

Introduction: Severe infection is one of the most common causes of critical illness. Healthcare-associated infections complicating critical illness bring the additional challenge of multidrug resistance. However, England lacks a national surveillance system for infections in intensive care units. Prior experience with surveillance systems suggests that they are most effective when placed within a collaborative quality improvement framework.

Method: A national survey of adult, paediatric and neonatal intensive care doctors, nurses, microbiologists and infection control practitioners was undertaken throughout the UK to determine stakeholder engagement.

Results: Of 763 respondents (80% ICU physicians; 8% nurses) from 158 hospital Trusts across the UK, 721 (94.4%) supported establishing a surveillance system; 63.5% preferred that data collection be mandatory; 47.5% considered that the work should be undertaken within existing resources. Respondents prioritised catheter-associated and multidrug resistant infections. Free-text responses demonstrated strong support for using the data for epidemiological information and benchmarking for quality improvement.

Discussion: The survey provides a satisfactory foundation for establishing a national surveillance system for infection prevention and control in critical care in England.

Keywords

Critical care, infection, prevention, surveillance, quality improvement

Introduction

Infections account for around 22% of all deaths worldwide,¹ 6% of all deaths in the USA,² and 5% of all deaths in England.³ Intensive care units (ICUs) are the focus of the most lethal forms of infection, severe sepsis and septic shock, which are responsible for 27% of admissions to UK ICUs.⁴ Despite a reduction in recent years in case mix-adjusted mortality, the incidence of sepsis has increased annually (from 46 to 66 per 100,000 population between 1996 and 2003), resulting in around 14,000 deaths in the UK each year.⁴ The incidence and lethality of severe sepsis is most marked at the extremes of life: Gram-negative infection in neonates has a case fatality rate of 27%,⁵ and in adults mortality doubles in those over the age of 85 years. It is estimated that the cost of treating sepsis in the USA in 1995 was in the region of \$16.7 billion nationally; for a comparable period in the UK the median cost of treating septic patients in intensive

care was estimated to be six times that of non-septic patients.^{6,7} The UK's Parliamentary and Health Service Ombudsman has recently drawn attention to the importance of timely recognition and treatment of sepsis in saving patients' lives.⁸ The absence of a national surveillance system for England which captures data from ICUs therefore represents an important gap in knowledge, performance feedback, and quality improvement.

Healthcare-associated infections (HAIs) add to this burden and are estimated to affect between 5 and 10% of hospitalised patients worldwide.⁹ HAIs are associated with a substantially increased risk of death:

Corresponding author:

^{*}Individual contributors in Appendix I.

Julian Bion, University Department of Intensive Care Medicine, Ground Floor, East Wing, Queen Elizabeth Hospital (old site), Edgbaston, Birmingham B15 2TH, UK. Email: J.F.BION@bham.ac.uk

for ICU patients with pneumonia the hazard ratio ranges from 1.7 to 3.5, and for blood stream infections from 2.1 to 4.0.¹⁰ HAIs caused by multi-drug-resistant organisms are an increasing problem, contributing to substantially increased length of hospital stay and costs, with the strong probability that some infections will shortly become untreatable.¹¹

HAI rates vary widely internationally, and between institutions in the same country,¹² suggesting that variations in local practices may contribute. Infection rates can be reduced with a sustained focus on disseminating and implementing preventative best practice. Approximately 15% of UK neonatal ICUs have been investigated for a 'recent' infection prevention and control issue, and 12% per year temporarily close for this reason; neonatal surgical units are particularly vulnerable.¹³

In 2009 the Department of Health funded an England-wide study to reduce blood stream infections from central venous catheters blood stream infection (CVC-BSIs) in critically ill patients. The 'Matching Michigan' project was performed in 196 adult and 19 paediatric ICUs across England,¹⁴ requiring them to implement technical measures to reduce infections with non-technical interventions to improve patient safety derived from a study in the USA.¹⁵ Matching Michigan reported a reduction in CVC-BSI rates overall from 4.4 to 1.7 per 1000 CVC patient days with greater impact in adult than paediatric ICUs. However, self-reported infection control practices varied widely as did the frequency of blood culture sampling. Importantly, the novel study design showed that the reduction in infection rates was as much a feature of improvements throughout the health system as it was a specific effect of the technical and non-technical interventions located in the ICUs.

Parallel ethnographic studies in 17 of the Matching Michigan ICUs demonstrated that although infection control practices and staff focus were largely good, use of the non-technical interventions was limited, and there were concerns that the definitions of CVC-BSIs were subjective and might not fairly represent local circumstances and case mix.^{16,17} In units which trusted their data, performance feedback had the capacity to boost infection control efforts. However, there was wide variation within and between ICUs in the detection, diagnosis, and reporting of CVC-BSIs, a finding that has also been shown in the USA.^{18,19} The experience of the National Neonatal Audit Programme (England and Wales) also indicates opportunities to improve standardised reporting of CVC-BSIs.²⁰ Both local context and perceptions of top-down imposition of quality improvement programmes influence clinician engagement and compliance.²¹

A standardised approach to detection and reporting infections in intensive care is therefore needed, with clinicians harmonising practice and organisations investing in data collection, and with the entire process having strong professional ownership and leadership. If performance measures are to have professional support, the numerator (the variable being measured) must have clinical validity, be consistently applied, and minimise opportunities for bias; and the denominator (the population being studied) must capture case mix fairly, and every effort must be made to reduce the burden of data recording placed upon clinical teams. If these conditions are satisfied, a national surveillance and feedback system would be expected to have a significant impact on infection rates.

To develop this national surveillance system, during 2011 and 2012, with the approval of the Department of Health and its standing committee on antimicrobial resistance, we formed a national collaboration of organisations representing adult, paediatric and neonatal intensive care medicine, and microbiology and infection control, under the aegis of Public Health England (PHE) (Appendix 2). We have called this collaboration the Infection in Critical Care Quality Improvement Programme (ICCQIP). ICCQIP will develop a voluntary webbased system for data capture from adult and paediatric ICU in England and will utilise existing data sources for neonatal units. Each ICU will own the data it submits, with governance of the aggregated dataset derived from PHE through the partner organisations in the Oversight Board. Although the initiative is limited to England, to maximise opportunities for learning and collaboration ICCQIP includes organisations from across the UK.

To launch the collaboration and to determine clinician engagement and priorities we conducted a survey of adult and paediatric ICUs, and report here the results of this survey as the first step informing this national surveillance and improvement system.

Methods

Members of the ICCQIP Oversight Board developed the survey questions with input from their professional organisations. It was prepared in web format using SurveyMonkey²² and in December 2012 it was disseminated to fellows and members of the Faculty of Intensive Care Medicine, the Paediatric Intensive Care Society, the British Association of Perinatal Medicine, the UK Neonatal Collaborative, the Association, British Infection the Infection Prevention Society, and the Healthcare Infection Society. Neonatal clinical leads were also sent a letter notifying them that the survey was taking place, as they already record surveillance data for the National Neonatal Audit Programme. Although the remit for ICCQIP is England, the membership of participating organisations covers the whole of the UK. Aggregated responses and free text were

Respondent	Number	%
ICU Physician	607	79.6
Nurse	61	8.0
Microbiologist	36	4.7
Paediatrician/Neonatologist	16	2.1
Infection Control Nurse	10	1.3
DIPC	6	0.8
Medical Director	6	0.8
Patient Lead	4	0.5
Matron	2	0.3
Physiotherapist	2	0.3
Pharmacist	2	0.3
Manager	2	0.3
Other	9	1.2
Total	763	

Table 1. Respondent roles or speciality.

analysed by frequency with thematic analysis undertaken by two physicians.

Results

There were 763 respondents, of whom almost 80% were ICU physicians and 8% were nurses (Table 1). The majority of responses were from adult ICUs with a general case mix and median 11 beds per unit (Table 2). There was excellent representation from all hospital types and health regions: responses were received from 141 of 160 hospital Trusts in England, seven in Wales, four in Northern Ireland, and six in Scotland. This was a survey of individuals so multiple replies could be received from hospitals and ICUs (range 1–13). Society membership reflected this mix of respondents (Table 3).

The majority of respondents (94%) supported establishing a surveillance programme (Table 4, Figures 2 to 9). Opinion was divided on making surveillance compulsory and on funding. A mandatory system was preferred by 63.5%, voluntary by 22.5%, and 13.9% undecided. A majority (47.5%) considered that the work of data collection should be undertaken within existing resources, while 33% required additional funding. There was substantial agreement (89%) that data on antimicrobial use should be collected and that screening, clinical, and imaging results be included. Linkage to patient outcomes through existing NHS information systems was favoured by 79%, with individual patient data used to allow risk adjustment (67%).

Ranking HCAIs by importance, CVC-associated infections, and multiresistant infections were accorded the highest priorities (Figure 1). Ventilator-associated pneumonia and blood stream infections received a lower priority.

Respondents were asked to state what outputs they would want the programme to deliver in terms of Table 2. Respondents' ICU type.

ICU	Number	%
ICU type		
Adult	554	77.2
Neonatal	88	12.3
Paediatric	76	10.6
ICU patient mix		
General	591	82.4
Cardiac	68	9.5
Neurology/Neurosurgery	38	5.3
Trauma	10	1.4
Burns	6	0.7
Liver	5	0.7
Number of ICU beds, median (IQR)	(7–16)	

Table 3. Respondents' professional organisations' affiliations.

Memberships	Number	% ^a
Faculty of Intensive Care Medicine	443	58. I
Intensive Care Society	464	60.8
British Associate of Perinatal Medicine	84	11.0
Royal College of Paediatrics and Child Health	99	13.0
Infection Prevention Society	16	2.1
Healthcare Infection Society	44	5.8
British Infection Association	37	4.8

^aDenominator 763 responses (respondents may be members of more than one organisation).

reports, benchmarking, audit, and research. Analysis of free-text comments (Table 5) showed a desire for information about infection patterns and organisms, case mix and severity-adjusted comparisons and benchmarking between ICUs and regions, and linkage to antimicrobial use, technical interventions, care processes, and patient outcomes.

There were seven free-text criticisms of the proposed collaboration. These included concerns that it would duplicate work, be a bureaucratic exercise with no useful outcomes, be unachievable without electronic patient records, or that it was designed to enhance the academic status of the project team rather than those collecting the data.

Discussion

This survey has acted as a prior diagnostic phase to help determine priorities, barriers to, and facilitators of change before investing in the technology required to establish a national quality improvement programme.²³ The survey has shown substantial support amongst responding intensive care clinicians and infection control staff for a professionally owned

Strongly disagree 12 (1.6%) 81 (10.6%) Disagree 7 (0.9%) 171 (22.4%)		be voluntary		include screening and clinical results	include imaging information	anonymised infection data to be linked to patient outcomes through NHS information systems	use individual patient data to allow risk adjustment
7 (0.9%)		149 (19.5%)	11 (1.4%)	16 (2.1%)	18 (2.4%)	17 (2.2%)	20 (2.6%)
	,	336 (44.0%)	25 (3.3%)	45 (5.9%)	70 (9.2%)	43 (5.6%)	53 (6.9%)
Neither agree nor 23 (3.0%) 148 (19.4%)		106 (13.9%)	50 (6.6%)	116 (15.2%)	125 (16.4%)	103 (13.5%)	177 (23.2%)
Agree 285 (37.4%) 239 (31.3%)		132 (17.3%)	417 (54.7%)	423 (55.4%)	398 (51.2%)	382 (50.1%)	366 (48.0%)
Strongly agree 436 (57.1%) 124 (16.3%)	.3%)	40 (5.2%)	260 (34.1%)	163 (21.4%)	152 (19.9%)	218 (28.6%)	147 (19.3%)
Total 763 763		763	763	763	763	763	763

national surveillance and reporting system for intensive care infections, focussing initially on blood stream infections. The great majority stated a desire for quite detailed information which will take time to evolve and which will certainly require the parallel development of local electronic patient records to minimise the burden of data collection as is already the case for neonatal units.

An intensive care infection surveillance system cannot stand in isolation. Many countries have national infection surveillance systems,²⁴ but despite the central importance of the ICU in infection epidemiology, not all include adult critical care. The European Centre for Disease Prevention and Control (ECDC) incorporates ICU infections using standardised definitions,^{25,26} as does the USA's National Healthcare Safety Network (previously the Centre for Disease Control and Prevention (CDC) National Nosocomial Infections Surveillance system),²⁷ Germany's Krankenhaus Infektions Surveillance System,²⁸ the French National Program for Prevention of Healthcare-Associated Infections and Antimicrobial Resistance,29 and Australia's state of Victoria Hospital Acquired Infection Surveillance System.³⁰

In the UK, only Scotland specifically includes data from ICUs through collaboration between Health Protection Scotland (HPS) and the Scottish Intensive Care Society Audit Group. Surgical site infection (SSI) surveillance in Scotland started in 2002 following the publication of 'A Framework for National Surveillance of Hospital Acquired Infection in Scotland' by the Scottish Government.³¹ This required NHS Boards to implement SSI surveillance, using standardised definitions which have been adopted from the CDC in the USA, permitting international comparisons. HPS also contributes selective SSI data to the ECDC for inclusion in European reports.

In England, PHE – formerly the Health Protection Agency – has responsibility for collecting data on a wide range of infections in primary and secondary care and has the capacity to link existing data with new surveillance systems such as ICCQIP. The national case mix programmes for intensive care in England have varying capacity to capture infection data:

- 1. For adult intensive care the Intensive Care National Audit and Research Centre (ICNARC) manages case mix information for 220/240 (95%) of adult ICUs in England. The dataset permits collection of blood stream infections only, excluding Staph epidermidis.
- 2. The paediatric intensive care case mix programme in England is PICAnet, covering all 30 PICUs. This does not currently include any infection data.
- 3. In neonatal practice, all 173 neonatal units in the UK contribute data to the National Neonatal

Table 4. Statements on data collection (763 responses)

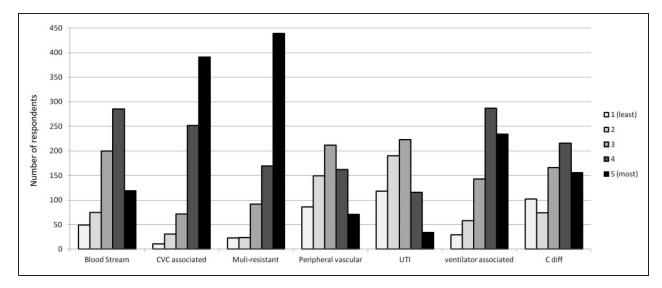


Figure 1. Ranking in order of importance of ICU healthcare-associated infections for priority in surveillance.

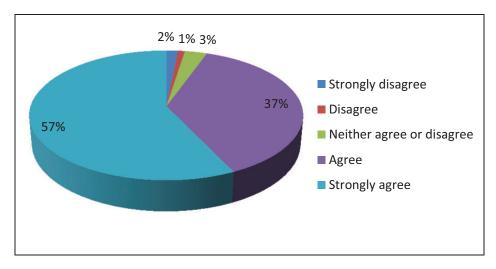


Figure 2. Data collection should be undertaken in my ICU.

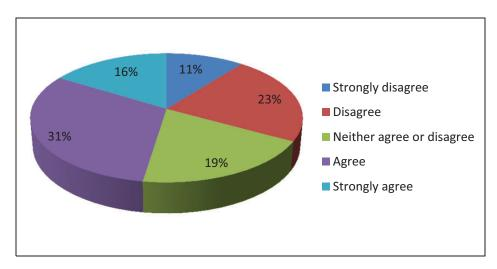


Figure 3. Data collection should be undertaken within existing resources.

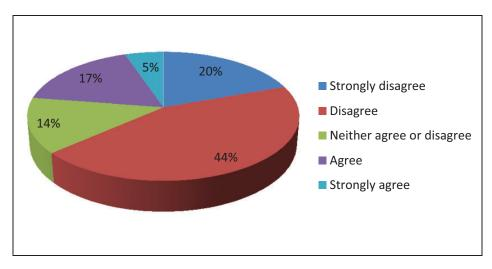


Figure 4. Data collection should be voluntary.

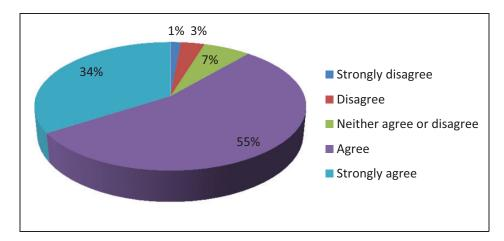


Figure 5. Data collection should include information on antimicrobial use as well as data on infections.

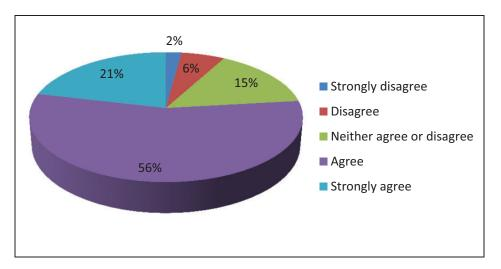


Figure 6. Data collection should include screening and clinical results.

Research Database (NNRD). Data are recorded onto a real-time patient management system (primarily the Badger.net system). A pre-specified data extract, the variables comprising the NHS Information Standards Board approved national Neonatal Dataset (ISB1595) is transmitted to the Neonatal Data Analysis Unit at Imperial College London and held in the NNRD on a secure NHS

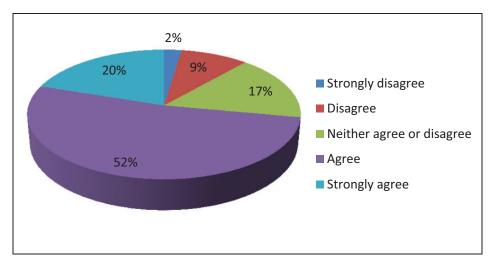


Figure 7. Data collection should include imaging information.

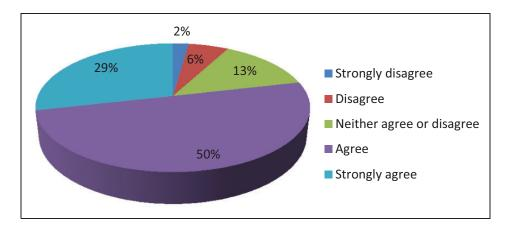


Figure 8. Data collection should enable anonymised infection data to be linked to patient outcomes through NHS information systems.

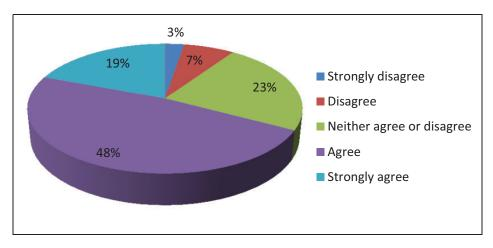


Figure 9. Data collection should use individual patient data to allow risk adjustment.

server. The electronic patient management system permits the recording of daily data including an 'ad hoc' field completed when any cultures are drawn from a sterile site >72 h of age. The NNRD is utilised for analyses for the National Neonatal Audit Programme. In addition, 26 neonatal units contribute to a separate stand-alone system 'NEONin', which has provided valuable data to inform antibiotic choice.⁵ Currently, neonatal units are also required to enter catheter-associated

	N	% of statements about reporting
Reports (N=482, 55.47% of total statements)		
Causative organisms and resistance	74	15.35
Trends across national and regional critical care networks	60	12.45
Rate of infections	57	11.83
Comparison with similar units	51	10.58
Antibiotic usage	49	10.17
Adherence to evidence-based best practice	38	7.88
Similar to, linked to, ICNARC reports	22	4.56
Risk stratification	19	3.94
Graphical displays	16	3.32
Benchmarking (N=114, 13.12% of total statements)		
Risk-adjusted benchmarking of units (adjusted for case mix)	83	72.81
League tables/ranking of comparable units	25	21.93
National standard setting	6	5.26
Audit/data(N=222, 25.55% of total statements)		
Specific infections (e.g. VAP, UTI, C.diff, MRSA)	36	16.22
Use of measures to control infection (e.g. subglottic drainage endotracheal tubes and VAP)	31	13.96
Outcomes (length of stay/morbidity and mortality data/effect on quality of life)	30	13.51
Incidence/prevalence of infections	28	12.61
CVC-associated infections (type/position of line/CVC management/line changes)	14	6.31
Patient risk factors (e.g. usual place of residence, previous admissions to hospital)	14	6.31
MDR organisms	12	5.41
Antibiotic stewardship (timing/duration of treatment/start and stop indications/number of antibiotic days)	П	4.95
Device rates (ventilator days/CVC days)	8	3.60

C.diff: Clostridium difficile; CVC: central venous catheter; ICNARC: Intensive Care National Audit and Research Centre; MDR: multidrug resistant; MRSA: methicillin-resistant Staphylococcus aureus; UTI: urinary tract infections; VAP: ventilator-associated pneumonia.

infection data into a national neonatal dashboard. However, this is difficult to use, completeness is poor, and the approach has been criticised for requiring repetitive entry of data that are already available in the NNRD.

A key question is whether feedback of data through surveillance systems will in fact improve patient outcomes. French and German experience suggests that this is the case.^{27,32} To do so the data must be contemporaneous, reliable, representative of the population from which it was drawn, credible to clinicians, comparable across different centres, and be derived from activities which are susceptible to modification of care processes. This is particularly important if the data are to be used for performance management including commissioning of services.

Sustaining improvements in performance is challenging once the initial interest and novelty have worn off.³³ Participation and outcomes are highly context dependent.^{16,17,34} Mandating participation

has the desired effect on data returns,³⁵ but accurate data still requires active engagement by clinicians, particularly senior doctors; it must be seen as a professional obligation to our patients.³⁶ This is particularly important when datasets are used for benchmarking, since although there is general support amongst clinicians for the public presentation of performance data it is important that these data have the confidence of the clinicians and are accompanied by adequate explanatory variables including case-mix adjustment to avoid misclassification and misinterpretation.^{37,38}

The ICCQIP web-based data entry system has been designed to take into account the responses we have received from the survey and is currently being piloted. In later phases, we intend to link ICCQIP to adult (ICNARC' case mix programme), paediatric (PICAnet), and neonatal databases to adjust results for severity of illness and to associate infection data with patient diagnoses and outcomes.^{5,39–41}

Declaration of Conflicting Interests

The authors declared no potential conflicts of interest with respect to the research, authorship, and/or publication of this article.

Funding

The authors received no financial support for the research, authorship, and/or publication of this article.

References

- Lozano R, Naghavi M, Foreman K, et al. Global and regional mortality from 235 causes of death for 20 age groups in 1990 and 2010: a systematic analysis for the Global Burden of Disease Study 2010. *Lancet* 2012; 380: 2095–2128.
- Melamed A, and Sorvillo FJ. The burden of sepsis-associated mortality in the United States from 1999 to 2005: an analysis of multiple-cause-of-death data. *Crit Care* 2009; 13: R28.
- McPherson D, Griffiths C, Williams M, et al. Sepsisassociated mortality in England: an analysis of multiple cause of death data from 2001 to 2010. *BMJ Open* 2013; 3: e002586.
- 4. Harrison DA, Welch CA, and Eddleston JM. The epidemiology of severe sepsis in England, Wales and Northern Ireland, 1996 to 2004: secondary analysis of a high quality clinical database, the ICNARC Case Mix Programme Database. *Crit Care* 2006; 10: R42.
- Vergnano S, Menson E, Kennea N, et al. Neonatal infections in England: the NeonIN surveillance network. Arch Dis Child Fetal Neonatal Ed 2011; 96: F9–F14.
- Angus DC, Linde-Zwirble WT, Lidicker J, et al. Epidemiology of severe sepsis in the United States: analysis of incidence, outcome, and associated costs of care. *Crit Care Med* 2001; 29: 1303–1310.
- Edbrooke DL, Hibbert CL, Kingsley JM, et al. The patient-related costs of care for sepsis patients in a United Kingdom adult general intensive care unit. *Crit Care Med* 1999; 27: 1760–1767.
- Mellor J. *Time to act severe sepsis: rapid diagnosis and treatment saves lives*. London: Parliamentary and Health Service Ombudsman, 2013.
- 9. Department of Health. (2003). *Winning ways: working together to reduce healthcare associated infection in England*. London: Department of Health, 2003.
- Lambert ML, Suetens C, Savey A, et al. Clinical outcomes of health-care-associated infections and antimicrobial resistance in patients admitted to European intensive-care units: a cohort study. *Lancet Infect Dis* 2011; 11: 30–38.
- 11. Taskforce report. *Recommendations for future collaboration between the U.S. and EU*. Transatlantic Taskforce on Antimicrobial Resistance, 2011.
- Tiemersma EW, Bronzwaer SL, Lyytikäinen O, et al. Methicillin-resistant Staphylococcus aureus in Europe, 1999–2002. *EID* 2004; 10: 1627–1634.
- Francis S, Khan H, Sharland M, et al. Infection control in UK neonatal units: the greater impact in surgical units. Arch Dis Child Fetal Neonatal Ed 2011; 96: F390.
- 14. The Matching Michigan Collaboration. 'Matching Michigan': a two-year stepped interventional programme to minimise central venous catheter-blood

stream infections in intensive care units in England. *BMJ Qual Saf.* Epub ahead of print 2012. DOI: 10.1136/bmjqs-2012-001325.

- Pronovost P, Needham D, Berenholtz S, et al. An intervention to decrease catheter-related bloodstream infections in the ICU. N Engl J Med 2006; 355: 2725–2732.
- Dixon-Woods M, Leslie M, Bion J, et al. What counts? An ethnographic study of infection data reported to a patient safety program. *Milbank Quart* 2012; 90: 548–591.
- Dixon-Woods M, Leslie M, Tarrant C, et al. Explaining Matching Michigan: an ethnographic study of a patient safety program. *Implement Sci* 2013; 8: 70.
- Niedner MF; National Association of Children's Hospitals and Related Institutions Pediatric Intensive Care Unit Patient Care FOCUS Group. The harder you look, the more you find: Catheter-associated bloodstream infection surveillance variability. *Am J Infect Control* 2010; 38: 585–595. (2008).
- Lin MY, Hota B, Khan YM, et al. Quality of traditional surveillance for public reporting of nosocomial bloodstream infection rates. *JAMA* 2010; 304: 2035–2041.
- Royal College of Paediatrics and Child Health. National Neonatal Audit Programme Annual Report 2012, http:// www.rcpch.ac.uk/child-health/standards-care/clinicalaudits/national-neonatal-audit-programme-nnap/nationalneonatal (accessed 1 August 2015).
- 21. Health Foundation Learning Report. *Lining up: how do improvement programmes work? Lessons from an ethno-graphic research study of interventions to reduce central line infections.* London: The Health Foundation, 2013.
- 22. www.surveymonkey.com.
- 23. Dixon-Woods M, McNicol S, and Martin G. Ten challenges in improving quality in healthcare: lessons from the Health Foundation's programme evaluations and relevant literature. *BMJ Qual Saf* 2012; 21: 876–884.
- The Joint Commission. Preventing central line– associated bloodstream infections: useful tools, an international perspective, http://www.jointcommission.org/ CLABSIToolkit (accessed February 2014).
- European Centre for Disease Prevention and Control: ICU-acquired infections, http://www.ecdc.europa.eu/ en/activities/surveillance/HAI/about_HAI-Net/Pages/ ICU.aspx (accessed 1 August 2015).
- 26. Zarb P, Coignard B, Griskeviciene J, et al. The European Centre for Disease Prevention and Control (ECDC) pilot point prevalence survey of healthcareassociated infections and antimicrobial use. *Euro Surveill* 2012; 17: 20316.
- Rosenthal VD, Maki DG, Mehta A, et al. International Nosocomial Infection Control Consortium report, data summary for 2002-2007, issued January 2008. *Am J Infect Control* 2008; 36: 627–637.
- Gastmeier P, Geffers C, Brandt C, et al. Effectiveness of a nationwide nosocomial infection surveillance system for reducing nosocomial infections. *J Hosp Infect* 2006; 64: 16–22.
- Carlet J, Astagneau P, Brun-Buisson C, et al. French national program for prevention of healthcareassociated infections and antimicrobial resistance, 1992–2008: positive trends, but perseverance needed. *Infect Control Hosp Epidemiol* 2009; 30: 737–745.

- 30. Worth LJ, Brett J, Bull AL, et al. Impact of revising the National Nosocomial Infection Surveillance System definition for catheter-related bloodstream infection in ICU: reproducibility of the National Healthcare Safety Network case definition in an Australian cohort of infection control professionals. Am J Infect Control 2009; 37: 643-648.
- 31. A framework for national surveillance of healthcare acquired infection in Scotland. HDL(2001)57:SEHD; 2001. SEHD, http://www.sehd.scot.nhs.uk/mels/HDL 2001_57.htm. 2001 (accessed 27 June 2012).
- 32. Bénet T, Allaouchiche B, Argaud L, et al. Impact of surveillance of hospital-acquired infections on the incidence of ventilator-associated pneumonia in intensive care units: a quasi-experimental study. Crit Care 2012; 16: R161.
- 33. Glasgow JM, Davies ML, and Kaboli PJ. Findings from a national improvement collaborative: are improvements sustained? BMJ Qual Saf 2012; 21: 663-669.
- 34. Krein SL, Damschroder LJ, Kowalski CP, et al. The influence of organizational context on quality improvement and patient safety efforts in infection prevention: a multi-center qualitative study. Soc Sci Med 2010; 71: 1692-1701.
- 35. Schwab F, Gastmeier P, Piening B, et al. The step from a voluntary to a mandatory national nosocomial infection surveillance system: the influence on infection rates and surveillance effect. Antimicrob Resist Infect Control 2012; 1: 24.
- 36. Mountford J, and Shojania KG. Refocusing quality measurement to best support quality improvement: local ownership of quality measurement by clinicians. BMJ Qual Saf 2012; 21: 519-523.
- 37. Hafner JM, Williams SC, Koss RG, et al. The perceived impact of public reporting hospital performance data: interviews with hospital staff. Int J Qual Health Care 2011; 23: 697-704.
- 38. Friedberg MW, and Damberg CL. A five-point checklist to help performance reports incentivize improvement and effectively guide patients. Health Aff (Millwood) 2012; 31: 612-618.
- 39. Intensive Care National Audit and Research Centre: https://www.icnarc.org/.
- 40. Paediatric Intensive Care Audit Network (PICAnet): www.PICAnet.org.uk.

41. Straney L, Clements A, Parslow RC, et al. Paediatric index of mortality 3: An updated model for predicting mortality in pediatric intensive care. Pediatr Crit Care Med 2013; 14: 673-681.

Appendix I. Authorship and Writing Committee

- P. Wilson (chair)
 - J. Bion (Deputy Chair and corresponding author) A. Bedford Russell
 - A. Booth
 - J. Cassidy
 - J. Conneely
 - B. Cook
 - M. Fogarty
 - W. Harrison
 - R. Hope
 - S. Hopkins
 - A. Johnson
 - A. Kessel
 - K. Kranzer
 - M. McAlindon
 - M. McDougall
 - A. Mifsud
 - N. Modi
 - K. Morrow
 - B. Muller-Pebody
 - R. Parslow
 - A. Richardson
 - M. Sharland
 - A. Short
 - L. Stokle
 - J. Taylor
 - D. Tucker
 - J. Wilson S. Wellsteed
 - D. Wyncoll

Appendix 2. ICCQIP Participating Organisations

Professional organisations

Faculty of Intensive Care Medicine Intensive Care Society Scottish Intensive Care Society Welsh Intensive Care Society British Association of Critical Care Nurses Paediatric Intensive Care Society British Association of Perinatal Medicine UK Neonatal Collaborative Neonatal Data Analysis Unit Royal College of Paediatrics and Child Health Infection Prevention Society Healthcare Infection Society Patient representative British Infection Association

Audit organisations

Intensive Care National Audit & Research Centre Scottish Intensive Care Society Audit Group PICANet National Neonatal Audit Programme

Government agencies

Health Protection Agency Department of Health Antimicrobial Resistance and Healthcare Associated Infection Committee